





Using a APP to create an SOS Emergency on Phone





This information only reflects the Consortium view and the Commission is not responsible for any use that may be made of the information that it contains.



Using an APP to create SOS Emergency on Phone



You can also use an APP to help you create on your phone an SOS Emergency contats

Title of the APP: SOS Emergency

Watch these videos (click in each link bellow)

- 1. How to use SOSmate https://www.youtube.com/watch?v=Mb8MsFpLtRs
- 2. Manage Contacts https://www.youtube.com/watch?v=920WnxUDs8A
- 3 Activate Panic https://www.youtube.com/watch?v=1y3Z7GCccR4
- 4. Photo mail https://www.youtube.com/watch?v=KE4t TEh2DQ



Using an APP to create SOS Emergency on Phone



Features:

- In case of an emergency it can send an emergency sms to your contacts.
- This Emergency app will keep you informed your current location. You can view, share with others.
- This Emergency app will also provide you the current country emergency numbers Police, Fire, Ambulance.
- This Emergency app comes with whistle voice. Please use it to get attention.
- This Emergency app allows you to activate distress through your phone notification Bar action button, phone Power button, and SOS button.



Using an APP to create SOS Emergency on Phone



Features:

- This Emergency app can also send emergency message to your emergency email contacts.
 This Emergency app comes with default Police siren voice, which can very helpful in notifying passerby and you get their attentions.
- This Emergency app should* work even when you are travelling overseas (Internet, SMS credit required. Please test all app operations).
- This Emergency app comes with "Photo mail" feature that can capture a photo and quickly sent an email to your pre-filled email addresses.



Using an APP to create SOS Emergency on Phone



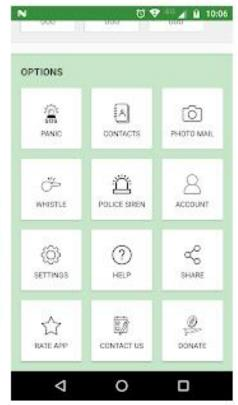


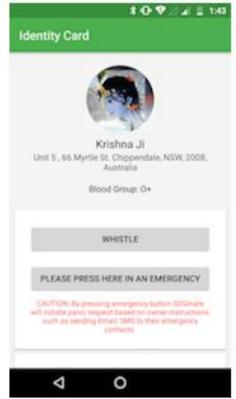


Using an APP to create SOS Emergency on Phone





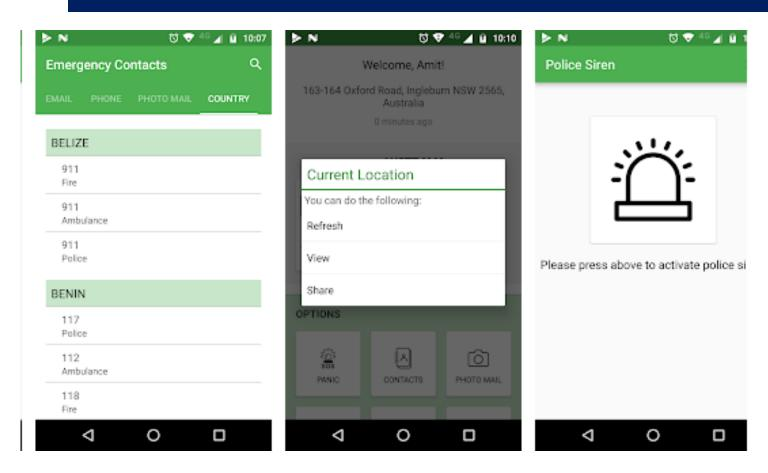






Using an APP to create SOS Emergency on Phone







Using an APP to create SOS Emergency on Phone



Installation:

- You will need a Android phone or tablet
- You can find SOS Emergency, In Google Play
- If you need, ask relatives, friends or professionals to help you to install
- Link to do the download and installation of the APP on computer (click on the link) https://play.google.com/store/apps/details?id=com.sosmate



Using an APP to create SOS Emergency on Phone



Installation on Phone or tablet:

- Open Google Drive on you Phone or tablet
- Write SOS Emergency and press search
- Select the APP with this image





Using an APP to create SOS Emergency on Phone



Installation on Phone or tablet:

- Press Install
- Press Accept
- Wait till the download for the installation is in progress
- Once the installation is finished, you can press Open to start the APP
- Try to start using it in a simulation with your family and friends