




DETA 1: It's My Life! Circle Shaped Paper Panel Activity


Instructions:


- The trainer should develop a panel like figure 1 on paper. The circle has about 1,20 cm diameter and it's divided in 8 equal parts. Each part (triangle) should be painted with the desired technique respecting colors and sequence;
- 2. In the larger edge of each triangle cut a circle as in figure 1 ;
- Print each quality of life domains symbols used in 3_PPT2_DETA1.ppt and reproduced in the next pages;
- Cut them and use glue to place each one on the circle as in figure 2 below;
- 5. Follow DETA 1 instructions to develop the activity.



Figure 1 - Circle Shaped Paper Panel








Self Determination









Pyshical well-being





Figure 2 - Circle Shaped Paper Panel with symbols